# Thanks for Downloading! You've Got This

#### YOU MAY...

- 1. Print as many copies as you would like for your OWN personal use
- 2. Save this file on YOUR computer
- 3. Share on a blog, facebook page, ect as long as there is a direct link to You've Got This

#### DO NOT...

- 1. Make copies to give to your fellow teachers or friends. Please share the link with them so they can download their own personal copy.
- 2. Save to any file that can be accessed by anyone besides you. This includes dropbox, 4shared, facebook groups, shared drives, ect
- 3. E-mail just the PDF
- 4. Claim this printable as your own
- 5. Post just the PDF on your blog, facebook page, ect
- 6. Sell or profit in any way from the PDF

## Clip Art By









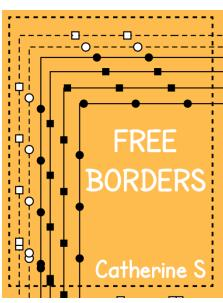












## Measurement Conversions Bump Prep Work -


- Print game board
- Print off game cards, cut out, and place in large cubs
- Gather up board markers

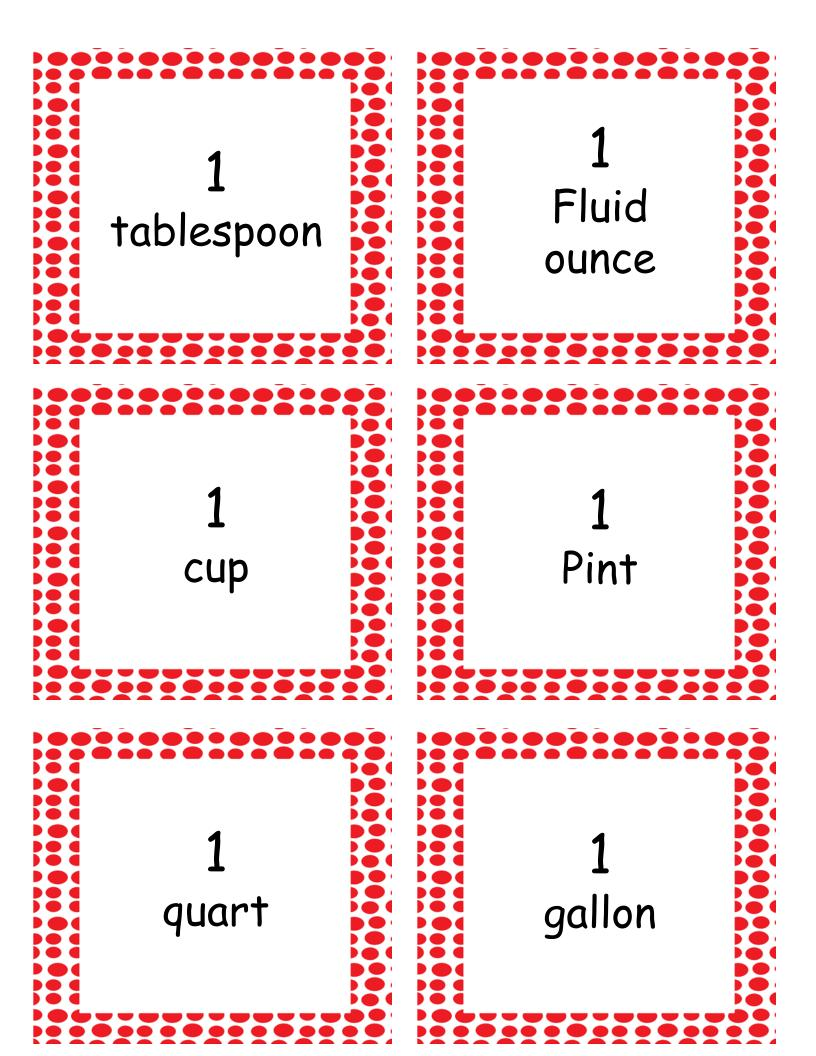
### Directions -

Players roll the die and may cover up any picture that is equal to what they rolled.

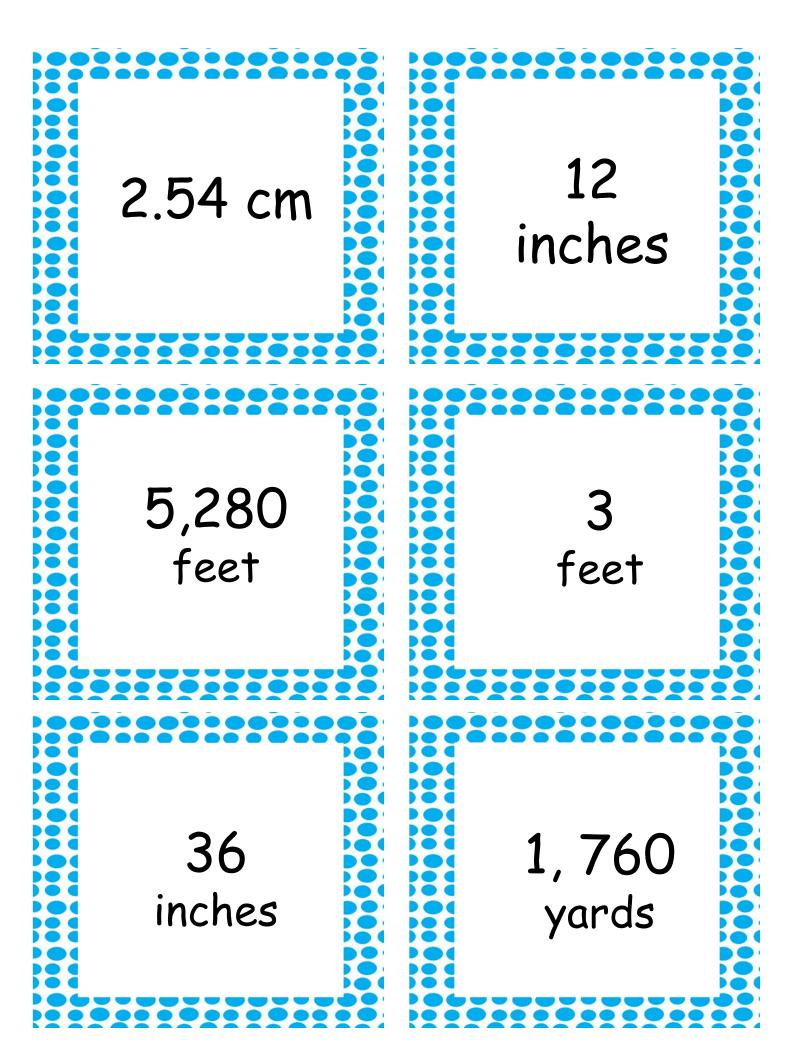
If there is already a marker on that picture they may do one of three things:


- 1. Bump off that marker if it belongs to their opponent.
- 2. Add another marker making it secure
- 3. Nothing....if the basket is already secured.
- 4. The game ends when all pictures are secured. The player that secures the most pictures wins.

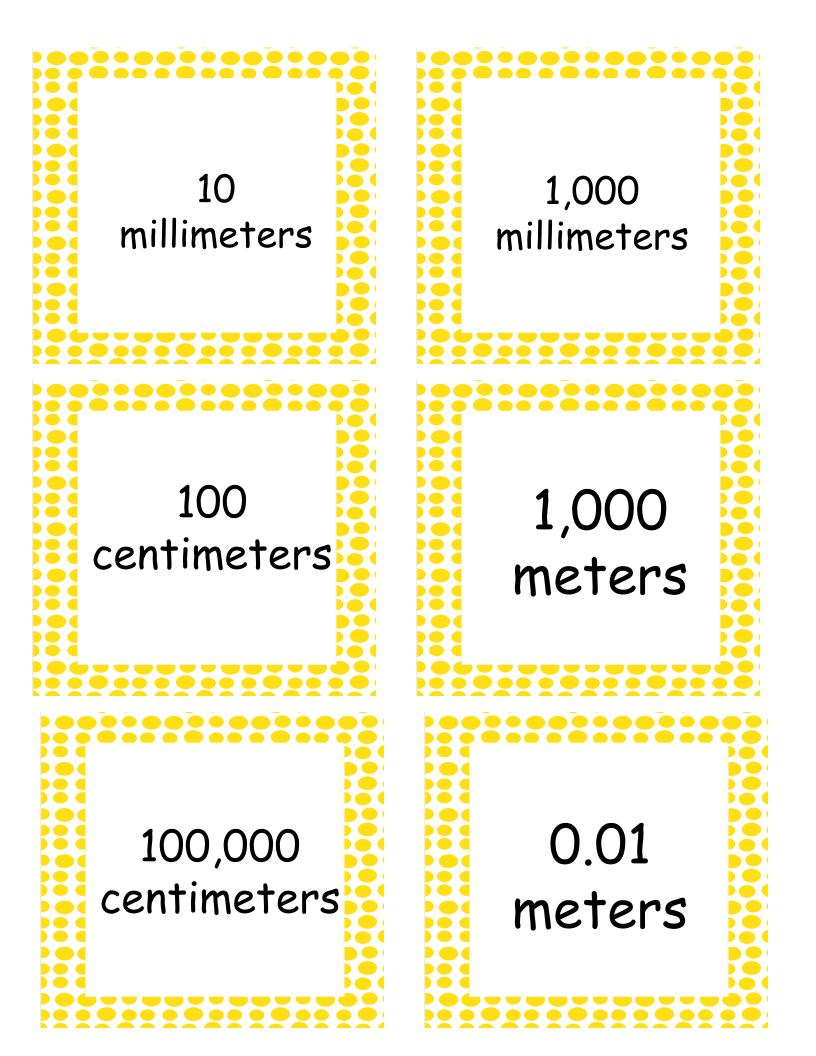












## Measurement Conversions Bump Prep Work -

- Print game board
- Print off game cards, cut out, and place in large cubs
- Gather up board markers

### Directions -

- Players roll the die and may cover up any picture that is equal to what they rolled.
- If there is already a marker on that picture they may do one of three things:
- 1. Bump off that marker if it belongs to their opponent.
- 2. Add another marker making it secure
- 3. Nothing....if the basket is already secured.
- 4. The game ends when all pictures are secured. The player that secures the most pictures wins.

