Thank you for downloading!

This was created by <u>You've Got This Math</u>

YOU MAY...

Print as many copies as you would like for your OWN personal use

Save this file on YOUR computer

Share on a blog, facebook page, ect as long as there is a direct link to You've Got This

PLEASE DO NOT ...

Make copies to give to your fellow teachers or friends. Please share the link with them so they can download their own personal copy.

Save to any file that can be accessed by anyone besides you. This includes dropbox, 4shared, facebook groups, shared drives, ect

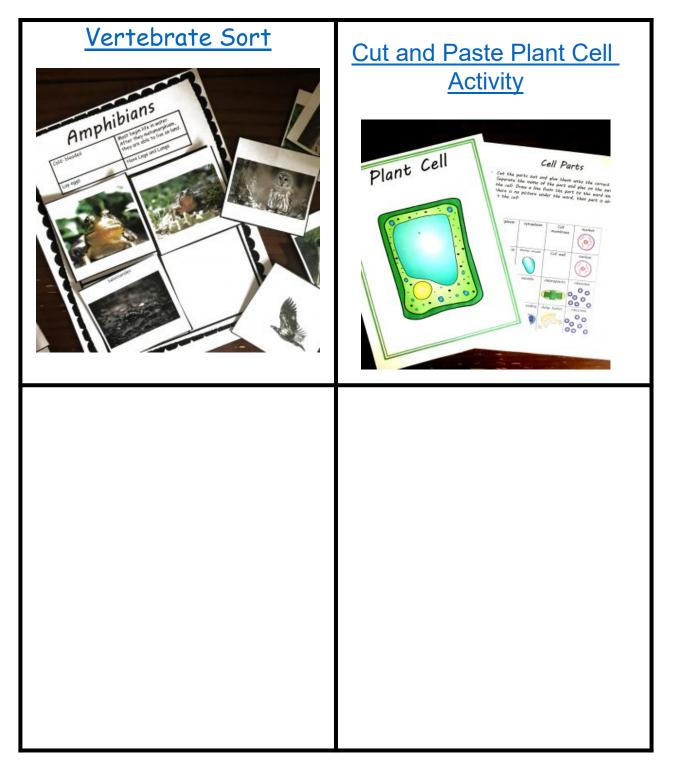
E-mail just the PDF

Claim this printable as your own

Post just the PDF on your blog, facebook page, ect

Sell or profit in any way from the PDF

You May Also Like:



Dividing Tens and Ones Game

Prep-Work:

- 1. Print off pumpkins(one for each player) and print off spinners (1 page for two players)
- 2. Gather up board markers, pencils, and paper clips. You can also provide calculators.

Directions:


- 1. Player one spins the spinner made of a pencil and paper clip.
- 2. Then player one solves the problem, and player two checks it on the calculator.
- 3. If player one answered correctly, he may cover up that number on the pumpkin.
- 4. Now it is player two's turn to spin and solve, while player one checks the math.
- 5. Players take turn doing this until someone has covered up every number on the pumpkin.

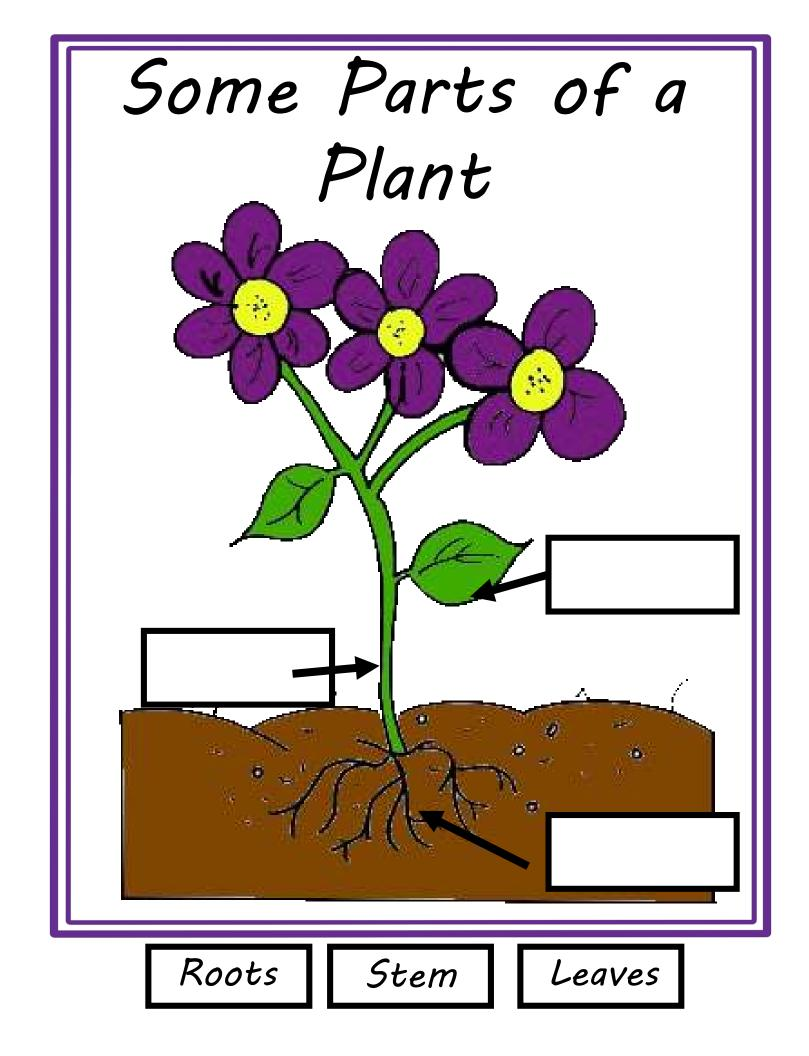
Clip Art and Photos By:


Photo by <u>Tom Morel</u> on <u>Unsplash</u> Photo by <u>William Topa</u> on <u>Unsplash</u> Photo by <u>Maverick Ocean</u> on <u>Unsplash</u>

















Roots Stem Leaves

