
Thanks for Downloading! You've Got This Math

YOU MAY...

- 1.Print as many copies as you would like for your OWN personal use
- 2. Save this file on YOUR computer
- 3. Share on a blog, facebook page, ect as long as there is a direct link to You've Got This

DO NOT...

- 1. Make copies to give to your fellow teachers or friends. Please share the link with them so they can download their own personal copy.
- 2. Save to any file that can be accessed by anyone besides you. This
- includes dropbox, 4shared, facebook groups, shared drives, ect
- 3.E-mail just the PDF
- 4. Claim this printable as your own
- 5. Post just the PDF on your blog, facebook page, ect
- 6. Sell or profit in any way from the PDF









You May Also Like:

<u>Area and Perimeter</u> <u>Word Problem - 2 Levels</u> Area of a Triangle





Area with Gumdrops



Area and Perimeter with Pattern Blocks

Prep - Work

- Print of sheets
- Laminate if you want them to be used in a center
- Gather up dry erase markers or pencils and the square pattern blocks.

Directions:

- Have the children fill in the boxes with the pattern blocks.
- Figure you the area by counting how many squares they used.
- Figure out the perimeter by counting the outside edges of the square.



	Area:Perimeter:
Area:Perimeter:	
Area:Perimeter:	Area: Perimeter:



Area:Perimeter:	
	Area: Perimeter:
	Area: Perimeter:



Area:Perimeter:	Area: Perimeter:	



Use your square pattern block to figure out the area and perimeter of each shape.

Area:

Perimeter:

ea: rimeter:			
rimeter:	_		



Area:
Perimeter: