Thanks for Downloading! <u>You've Got This</u>

YOU MAY...
1. Print as many copies as you would like for your OWN personal use
2. Save this file on YOUR computer
3. Share on a blog, facebook page, ect as long as there is a direct link to You've Got This

Please DO NOT ...


1

 Make copies to give to your fellow teachers or friends. Please share the link with them so they can download their own personal copy.
 Save to any file that can be accessed by anyone besides you. This includes dropbox,
 4shared, facebook groups, shared drives, ect
 3. E-mail just the PDF

4. Claim this printable as your own


5. Post just the PDF on your blog, facebook page, ect

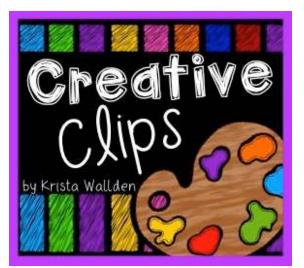
 $6 \cdot$ Sell or profit in any way from the PDF

















http://www.teacherspayteachers.com/Store/Zip-a-dee-doo-dah-Designs

Dividing Fractions

Prep Work -

- Print off papers
- Place in sheet protectors or laminate
- Gather up conversation hearts and dry erase markers

Directions -

- 1. Children use the conversation hearts to mark each fraction on the array.
- 2. They then write in the answer.

You may also like:

