Thank you for downloading!

This was created by You've Got This Math

YOU MAY ...

Print as many copies as you would like for your OWN personal use Save this file on YOUR computer

Share on a blog, facebook page, ect as long as there is a direct link to You've Got This

PLEASE DO NOT ...

Make copies to give to your fellow teachers or friends. Please share the link with them so they can download their own personal copy. (This allows me to earn money through ads and which helps me provide more freebies)

Save to any file that can be accessed by anyone besides you. This includes dropbox, 4shared, facebook groups, shared drives, ect

E-mail just the PDF Claim this printable as your own Post just the PDF on your blog, facebook page, ect Sell or profit in any way from the PDF

You May Also Like:

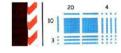
15 Skip Counting Activities



Multiplying Large Digits




How to Teach Multiplication Using ARRAYS





Division Word Problems



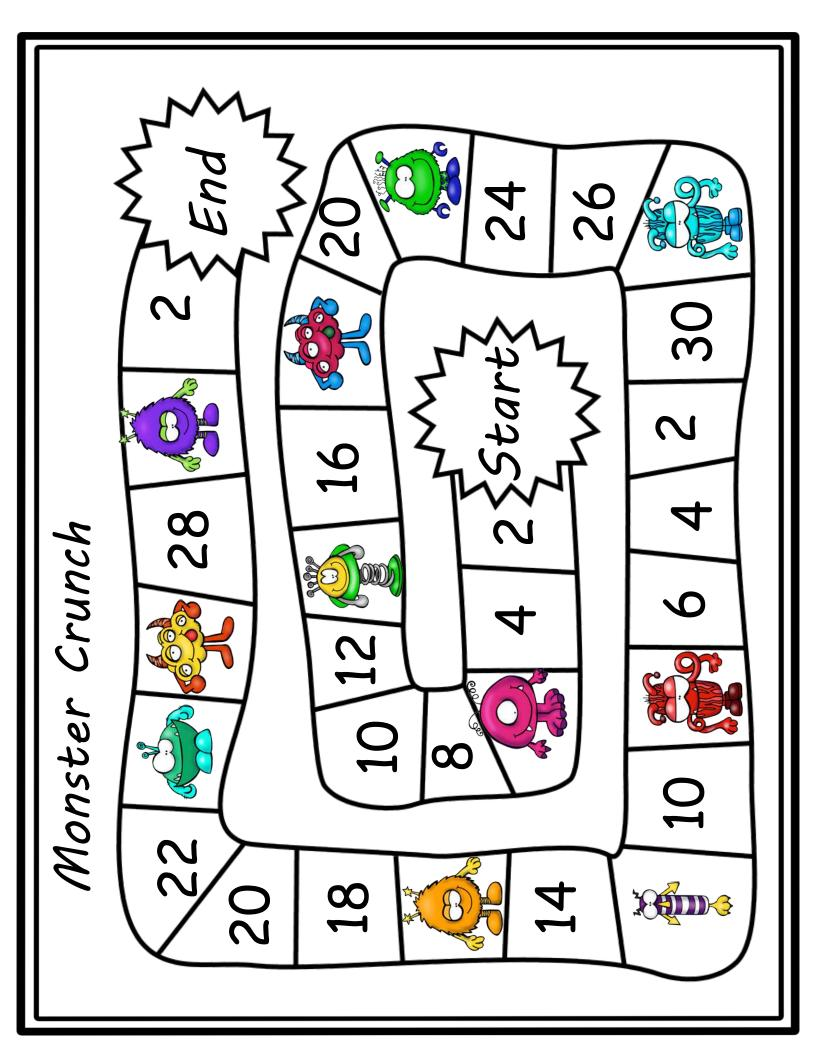
Skip Counting Game

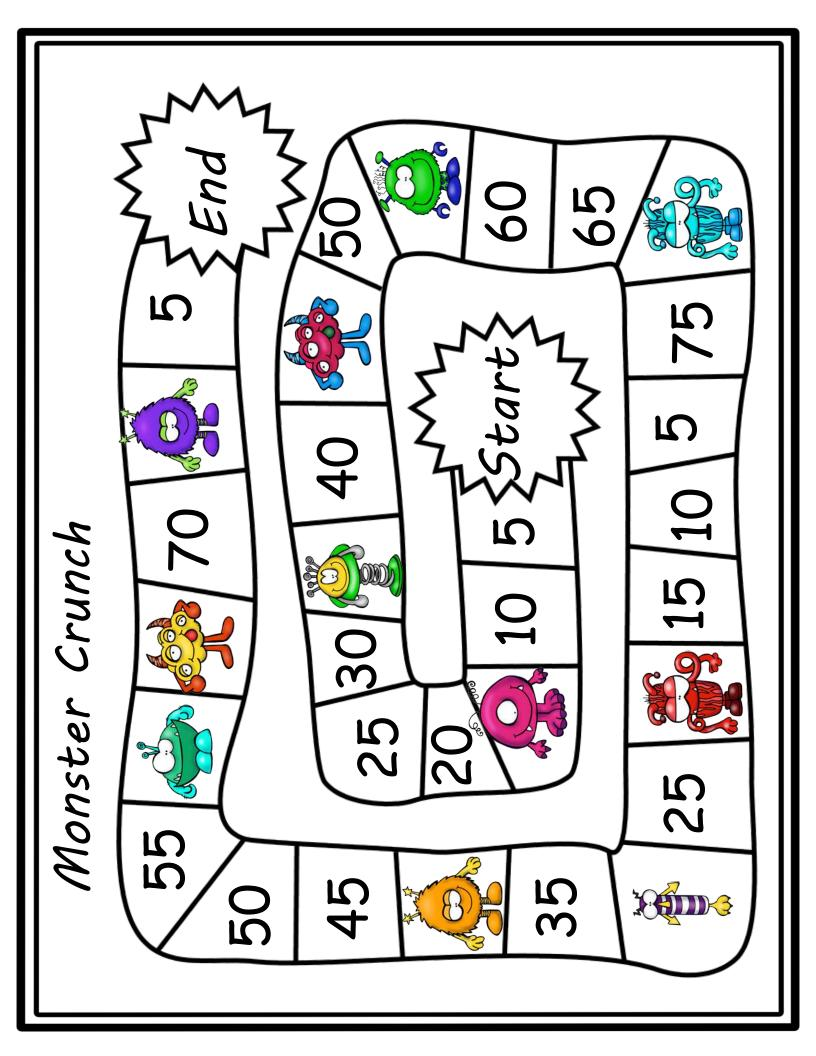
Prep Work -

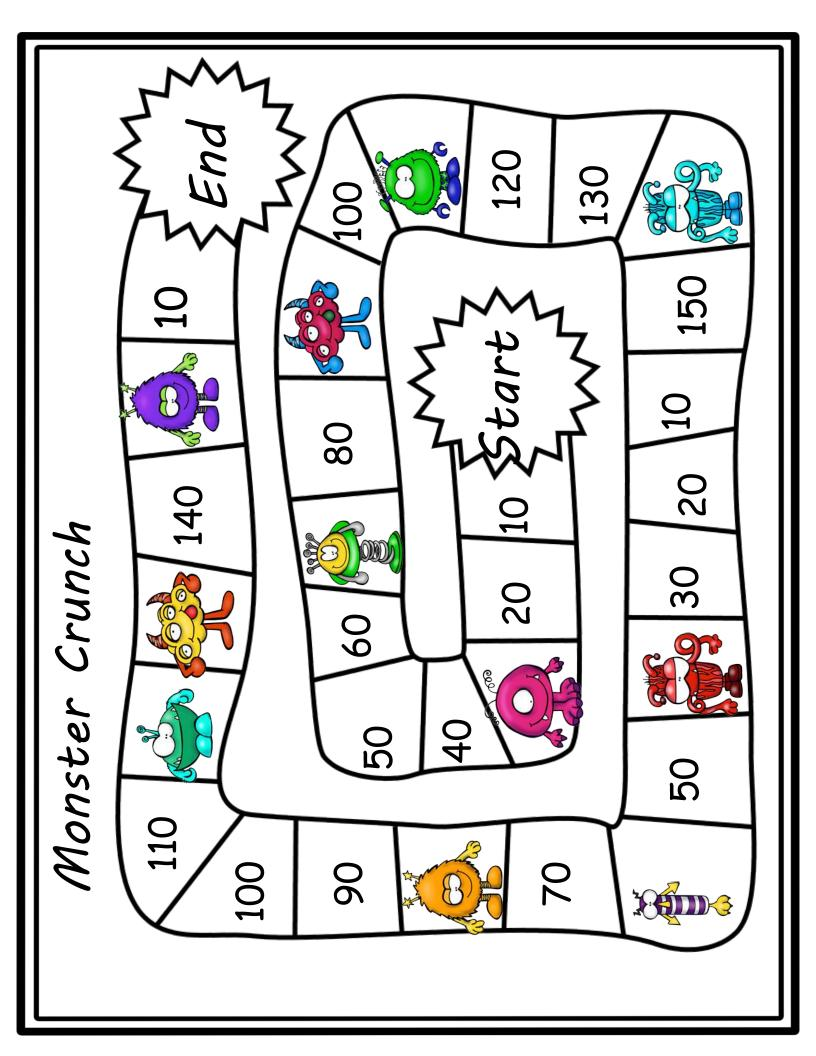
- Print off game boards on cardstock and laminate.
- · Gather up game markers and a die

Directions -

- 1. Children roll the die and move that many spaces. While they move they must say the numbers they land on.
- 2. When they get to a monster they must say the missing number.
- 3. If they can't, the teacher or parent should help them with it and then they got back to where they started on that turn. (This gives them the chance to practice that sequence again.)
- 4. The first person to reach the end space wins.







Clip Art







